





Introduction

This publication contains Facts and Figures on Schiphol Group for the year 2009.

The information has been grouped into three categories:

'About Schiphol Group',

'Amsterdam Airport Schiphol' and

'Airport Network'.

More information on Schiphol Group can be found on the Internet. Please visit www.schiphol.nl

Information on Amsterdam Airport Schiphol can also be found on www.schiphol.nl or telephone +31 (0)20 - 794 0800.

Published by
Schiphol Group
P.O. Box 7501
1118 ZG Schiphol
The Netherlands

Contents

About Schiphol Group	
Financial Results	6
Investments	
Business areas 9	9
Aviation business area	10
Consumers business area	11
Real Estate business area	12
Alliances & Participations business area	13
History	14
Amsterdam Airport Schiphol	
	15
Airport Zone	
Capacity	16
Shops and Catering Outlets	16
Ten Major European Airports	17
Traffic and Transport	18
Passengers Profile	24
Employment	25
Miscellaneous	27
Assemble	20

Airport Network

Telephone numbers, addresses, websites

Rotterdam The Hague Airport	3
Eindhoven Airport	3
Lelystad Airport	3
Terminal 4, John F. Kennedy Airport, New York (USA)	3
Brisbane Airport, Australia	3
Aéroports de Paris	3
Aruba Airport	3
General Information	
Other international activities	3
Corporate Responsibility	3
Did you know?	3
Other Publications	3

Schiphol Group locations





The Netherlands

- Amsterdam Airport Schiphol
- 2 Rotterdam The Hague Airport 3 Eindhoven Airport
- Lelvstad Airport

Europe

- Retail Joint Venture Arlanda Stockholm
 Shareholder -
- Vienna International Airport
- Real Estate Avioport Milan Malpensa
 Real Estate Villa Carmen Milan Malpensa
 Investment and cooperation -
 - Aéroports de Paris



- 1 Investment Brisbane Airport 2 Investment - JFK International Terminal 4
- 3 Joint Venture Angkasa Pura Schiphol Jakarta Indonesië
- 3 "Saphire" programma, Indonesië
- Real Estate Tradeport Hong Kong
- Management contract Aruba Airport
 Management contract Guangzhou Baiyun
 International Airport

Schiphol Group's shareholders are:

State of the Netherlands	69.8%	
City of Amsterdam	20.0%	
Aéroports de Paris	8.0%	
City of Rotterdam	2.2%	

About Schiphol Group

Schiphol Group is an airport operator headquartered in the Netherlands and aims to rank among the world's leading airport companies.

We create sustainable value for our stakeholders by developing

AirportCities and by positioning Amsterdam Airport Schiphol as Europe's preferred airport. Schiphol ranks among the leading, most efficient transport hubs for air, rail and road connections and offerts its visitors and the businesses located at Schiphol the services they require 24 hours a day, seven days a week.

A prime example of what we mean by an AirportCity is Amsterdam Airport Schiphol. In terms of passenger numbers, Amsterdam Airport Schiphol is the fifth-largest airport in Europe, and ranks in third position for cargo. Apart from our Dutch operations (Amsterdam Airport Schiphol, Rotterdam The Hague Airport, Lelystad Airport) we are active in the United States, Australia, Italy, Indonesia, China, Aruba and Sweden and own a strategic 8% share in Aéroports de Paris since 1 December 2008. Schiphol Group is structured and run as a commercial enterprise with a socio-economic function.

In 2009, revenue totaled EUR 1,154 million with a net result of EUR 132 million. Shareholder's equity as at year-end 2009 amounted to EUR 2,975 million. Schiphol Group employs 2,395 people.

Key Figures

Financial Figures

EUR million unless stated otherwise	2009	2008	+/-
Results			
Revenue	1,154	1,154	0.0%
Fair value gains on investment property	- 40	19	- 310.6%
Operating expenses	927	881	5.2%
Operating result	187	294	- 36.4%
Result before tax	123	251	- 51.0%
Net result (attributable to shareholders)	132	187	- 29.3%
Net result adjusted for purposes of dividend calculation	on 129	173	- 25.2%
Depreciation, amortisation and impairment	196	172	13.8%
Cash flow from operating activities	327	421	- 22.3%
Balance Sheet			
Total assets	5,528	5,409	2.2%
Shareholders' equity	2,975	2,887	3.1%
Average non-current assets			
(excl. deferred tax asset)	4,543	4,127	10.1%
Ratios			
Return on equity	4.5%	6.4%	
Leverage	40.5%	38.6%	
FFO / total debt	18.5%	19.3%	
FFO interest coverage ratio	4.4x	6.5x	

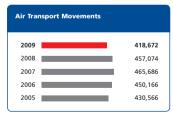
Personnel	2009	2008	
Year-end workforce in full-time equivalents	2,395	2,532	- 5.4%

Traffic Volume

Amsterdam Airport Schiphol, Rotterdam The Hague Airport & Eindhoven Airport







Investments

Investments in tangible fixed assets (in millions of euros)

2009	215
2008	350_
2007	375
2006	260

Major investments in 2009 (in millions of euros)

Baggage handling system (70mb programme)	78
Development TransPort building	17
CT	14
Security Security	11
Baggage screening	7_
Construction of Cargo terminal 18 and 19	5
Construction of 2nd part of office building 'The Outlook'	5
Real estate development at Malpensa Airport, Italy	3_

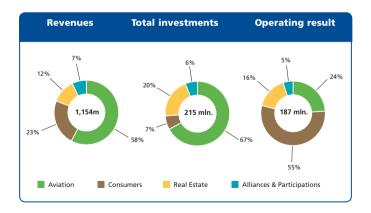


Business Areas

Schiphol Group's operations are organised into four business areas. The **Aviation** busines area operates at Amsterdam Airport Schiphol and provides services and facilities to airlines, passengers and handling agents. The activities of the **Consumers** business area comprise the products and services offered to passengers and visitors, such as shops, food service outlets, entertainment and parking.

Real Estate develops, manages, operates and invests in property at and around Schiphol and other airports.

Alliances & Participations consists of Schiphol Group's interests in the regional airports in the Netherlands and its interests in airports abroad.



Aviation business area

The Aviation business area operates at Amsterdam Airport Schiphol. Aviation provides services and facilities to airlines, passengers and handling agents. The Netherlands Competition Authority (NMa) regulates the charges levied.

Sources of revenue: airport charges (aircraft, passenger and security charges) and concession fees (paid by oil companies for the right to provide aircraft refuelling services).

EUR million	2009	2008	%_
Revenue	674	640	5.4%
Operating expenses	629	589	6.8%
EBITDA	176	170	3.5%
Operating result	45	51	- 11.5%
Average fixed assets	2,011	1,941	3.6%
RONA before tax	2.3%	2.7%	
RONA after tax	1.7%	2.0%	
Investments in fixed assets	143	216	- 33.8%

Consumers business area

The activities of the Consumers business area comprise granting and managing concessions for shops, food service outlets and entertainment, operating shops and car parks, and marketing advertising opportunities at Amsterdam Airport Schiphol.

The Consumers business area also has activities outside the Netherlands, including the operation of retail outlets via management contracts.

Sources of revenue: retail sales, concession fees, parking charges, advertising and management fees.

EUR million	2009	2008	%
Revenue	264	302	- 12.7%
Operating expenses	160	164	- 2.2%
EBITDA	134	163	- 17.6%
Operating result	104	138	- 25.1%
Average fixed assets	240	247	- 2.8%
RONA before tax	43.0%	56.0%	
RONA after tax	31.9%	41.7%	
Investments in fixed assets	16	22	- 27.1%

Real Estate business area

The Real Estate business area develops, manages, operates and invests in property at and around airports at home and abroad. The greater part of the portfolio, comprising both airport buildings and commercial properties, is located at and around Amsterdam Airport Schiphol.

Sources of revenue: income from the development and lease of land and buildings. The business area also contributes significantly to Schiphol Group results through other sources of property-related revenue (results from sales and fair value gains on property and the lease of land).

EUR million	2009	2008	%_
Revenue	135	135	- 0.2%
Result on sale of investment property	0	2	- 96.2%
Fair value gains and losses on property	- 39	19	- 304.3%
Operating expenses	67	64	3.9%
EBITDA	51	111	- 54.0%
Operating result	29	93	- 68.7%
Average non-current assets	1.511	1.461	3.3%
RONA before tax	2.1%	6.6%	
RONA after tax	1.5%	4.9%	
Investments in fixed assets	34	93	- 53.8%

Alliances & Participations business area

Alliances & Participations consists of Schiphol Group's interests in the regional airports in the Netherlands, its interests in airports abroad, as well as Utilities and Schiphol Telematics.

Sources of revenue: in the case of the regional airports, these are primarily airport charges and parking fees. The various Schiphol Group associates contribute to group results through performance fees and dividends as accounted for in share in results of associates and interest income. Intellectual property fees are also reflected in the revenue. The Utility activities generate revenue from the transport of electricity and gas and from the supply of water to third parties. Schiphol Telematics generates revenue from IT and network services. With the application of the equity accounting method, changes in the fair value of the investments are not reflected in the results.

EUR million	2009	2008	%
Revenue	81	77	5.3%
Fair value gains and losses			
on property	<u> </u>	- 0.2	- 226.3%
Operating expenses	71	65	9.6%
EBITDA	22	23	- 2.3%
Operating result	9	12	- 22.4%
Average fixed assets	780	474	64.6%
RONA before tax	5.1%	5.0%	
RONA after tax	4.7%	4.1%	
Investments in intangible and			
tangible fixed assets	12	19	- 33.4%

History of Amsterdam Airport Schiphol

1916	Amsterdam Airport Schiphol starts	1963	Construction of the new terminal
	life as a military airfield		at Schiphol Centre begins
1920	First KLM flight Amsterdam Airport	1967	New terminal at Schiphol Centre
	Schiphol becomes a civil aviation		opens
	airport	1975	Extension of the terminal by 120%
1926	The 1928 Olympic Games in		is completed
	Amsterdam prompt the City of	1978	Opening of the Schiphol rail link
	Amsterdam to take over airport	1988	The main port strategy is launched:
	operations from the Ministry of War		Amsterdam Airport Schiphol aims to
1938	Schiphol becomes Europe's second		rank among the top five major
	airport to gain a tarmac runway		European airports and to develop
	system		into a main port, a major transport
1940	The Luftwaffe bombs Schiphol on		hub and driver of the economy 1991
	10 May 1940 The Germans use		The new air traffic control tower is
	Schiphol as a base for air attacks		completed and Pier G opens
	on Great Britain	1993	The west wing of the terminal
1943	American bombs destroy Schiphol		opens
	and in 1944 German commando	1995	Schiphol Plaza opens
	troops blow up all remaining	2000	Expansion and renovation of
	buildings		Departure Lounge 2 is completed
1956	The City of Amsterdam approves		2003 Runway 18R-36L, the new
	the plan to build a new airport		(fifth) runway, opens
1958	NV Luchthaven Schiphol is estab-	2004	Extension of Departure Lounge 1,
	lished to enable construction of		Departure Hall 3 and Arrival Hall 4
	a new airport to be financed.		completed
	The shareholders are the State of	2005	Pier H completed
	the Netherlands, the City of	2008	Strategic cooperation with
	Amsterdam and the City of		Aéroports de Paris, whereby both
	Rotterdam		companies acquired an 8% interest
			in each other

Amsterdam Airport Schiphol

During the whole of 2009 or part of It, Amsterdam Airport Schiphol provided direct connections to 284 European and intercontinental airports in 93 countries.

With passenger numbers totaling 43.6 million, Amsterdam Airport Schiphol ranked as Europe's fifth-largest passenger airport in 2009, and Europe's third-largest individual cargo airport handling over 1.28 million tonnes of cargo in that year. Air transport movements in 2009 totaled 391,264 making Amsterdam Airport Schiphol the fifth-largest European airport in terms of air transport movements in 2009. The airport is an important location for businesses. 544 companies were located at the airport in 2009, offering direct employment to 60,000 people.

Airport Zone

Airport area	2,787 hectares
--------------	----------------

Runways

Runway	Location	Length	Width
Polder Runway	18R-36L	3,800 metres	60 metres
Zwanenburg Runway	18C-36C	3,300 metres	45 metres
Kaag Runway	06-24	3,500 metres	45 metres
Aalsmeer Runway	18L-36R	3,400 metres	45 metres
Buitenveldert Runway	09-27	3,450 metres	45 metres
Schiphol East Runway	04-22	2,014 metres	45 metres

15

Capacity

Annual passenger capacity of the	terminal	
2009	60-65 million	
2005	58 million	
2001	45 million	
1999	38 million	
1998	36 million	
1994	32 million	
1975	16 million	
Airenaft manirina etamele		
Aircraft parking stands		
Aircraft stands at the piers	99	
Buffer stands	103	
Total	202	
Number of car parking spaces		
Passengers/visitors	21,713	
Staff	14,586	
Total	36,299	

Shops and catering outlets

	Number of shops	Number of catering outlets
Schiphol Plaza	42	24
Departure Lounges	79	52
Total	121	76

Ten Major European Airports (2009)

(excl. transit direct)	Passenger movements	Air Transport movements	Cargo transport
	(x 1,000)	(x 1,000)	(x 1,000 ton)
London Heathrow	65,908	460	1,278
Paris Ch. de Gaulle	57,812	518	1,819
Frankfurt	50,616	458	1,808
Madrid	48,271	435	
Amsterdam	43,523	391	1,286
Rome Fiumicino	33,464	319	
Munich	32,605	377	
London Gatwick	32,370	245	
Barcelona	27,312	279	
Paris Orly	25,099		
Vienna		243	
Luxembourg			628_
Cologne			550
Liège			482
Brussels			449
Milan Malpensa			334
Copenhagen			315

17

Traffic and Transport

Number of aircraft movements

Year	Total	Air Transport	Other traffic
2009	406,975	391,264	15,711
2008	446,629	428,332	18,297
2007	454,361	435,973	18,388
2006	440,153	423,122	17,031
2005	420,736	404,594	16,142
2004	418,613	402,738	15,875
2003	403,800	392,997	15,303
2002	417,120	401,385	15,735
2001	432,101	416,462	15,639
2000	432,483	414,928	17,555
1999	409,999	393,606	16,393
1990	246,504	202,347	44,157
1980	185,836	143,779	42,057
1970	135,520	105,466	30,054
1960	89,560	51,044	38,516
1950	40,876	23,794	17,082
1940	1,649	1,649	N/A

N/A = not available

Traffic and Transport

Number of air transport movements per region in 2009

(compared with 2008)

	Scheduled	N	Ion-Scheduled	Total
Europe-EU (27)	252,592	-9.2%	12,366 -17.4%	264,958 (-9.6%)
Rest of Europe	41,444	-1.7%	6,876 -2.8%	48,320 (-1.8%)
North America	24,163	-13.6%	611 -15.1%	24,774(-13.6%)
Latin America	7,288	7.1%	1,098 -26.2%	9,196 (-2.1%)
Africa	10,409	6.3%	4,635 -12.8%	15,044 (-0.5%)
Middle East	6,928	-5.6%	462 -19.5%	7,390 (-6.6%)
Asia	20,817	-11.8%	765 -39.1%	21,582(-13.1%)
Total	363,641	-8.1%	27,623 -15.0%	391, 264 (-8.7%)

Scheduled destinations from Amsterdam Airport Schiphol

	2009	2008
Todestinations	284	281
Incountries	93	87_
Byscheduled airlines	92	99

Punctuality

Percentage of passenger aircraft arriving or departing within no more than 15 minutes of its scheduled time.

	2009	2008
Arrivals	87.9%	81.4%
Departures	80.8%	71.0%

Traffic and Transport

Number of passenger movements

(x 1.000)

		Non-	Transit-	
Year	Scheduled	Scheduled	direct	Total
2009	40,261	3,262	47	43,570
2008	43,540	3,851	38	47,430
2007	43,703	4,041	50	47,795
2006	41,714	4,273	79	46,066
2005	39,831	4,247	86	44,163
2004	38,035	4,391	116	42,541
2003	35,590	4,219	152	39,960
2002	36,102	4,485	148	40,736
2001	34,597	4,712	222	39,531
2000	34,496	4,774	336	39,607
1999	32,100	4,326	347	36,772
1990	13,363	2,824	285	16,471
1980	7,543	1,858	314	9,715
1970	3,744	1,262	165	5,172
1960	N/A	N/A	N/A	1,375
1950	N/A	N/A	N/A	356
1940	N/A	N/A	N/A	16

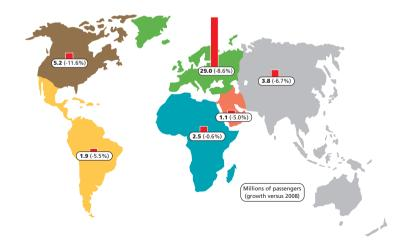
N/A= not available

20

Traffic and Transport

Number of passenger movements per region in 2009

	Scheduled	Non-Scheduled	Total
Europe-EU (27)	22,430,191	1,592,346	24,022,537
Rest of Europe	4,001,764	992,591	4,994,355
North America	5,146,081	60,482	5,206,563
Latin America	1,840,235	88,412	1,928,647
Africa	2,036,811	502,789	2,539,600
Middle east	1,061,299	30,735	1,092,034
Asia	3,778,994	7,640	3,786,634
Total	40,295,375	3,274,995	43,570,370



21

Traffic and Transport

Cargo (in tonnes)

		Non-	
Year	Scheduled	Scheduled	Total
2009	1,048,066	238,306	1,286,372
2008	1,238,355	329,377	1,567,712
2007	1,279,546	330,736	1,610,282
2006	1,222,474	304,027	1,526,501
2005	1,149,143	300,712	1,449,855
2004	1,118,956	302,067	1,421,023
2003	1,035,456	270,699	1,306,155
2002	987,335	252,565	1,239,900
2001	944,857	238,351	1,183,208
2000	964,203	258,391	1,222,594
1999	957,449	223,268	1,180,717
1990	529,971	74,514	604,485
1980	279,448	38,632	318,080
1970	159,087	13,236	172,323
1960	41,307	5,116	46,423
1950	N/A	N/A	10,637
1940	N/A	N/A	636

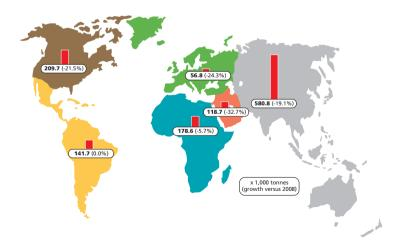
N/A = not available

22

Traffic and Transport

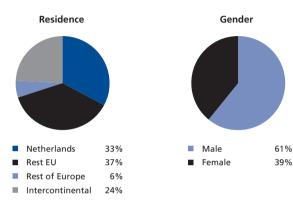
Cargo per region in 2009 (in tonnes)

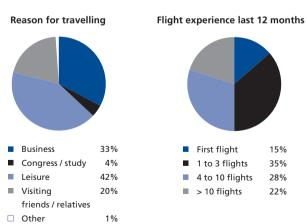
	Passenger services	Full-freighter services	Total
Europe-EU(27)	17,910	17,277	35,187
Europe overig	10,264	11,391	21,655
North America	165,645	44,052	209,697
Latin America	56,209	85,491	141,700
Africa	69,032	109,542	178,575
Middle East	34,570	84,166	118,736
Asia	236,414	344,408	580,822
Total	590,044	696,328	1,286,372



23

Passenger Profile





24

Employment

Number of people, including temporary staff, working in the airport zone (as per 31 October of each year)

Jaar	Schiphol North	Schiphol South	Schiphol East	Schiphol Southeast	Schiphol Centre	Total
2009	1,329	1,691	10,083	3,069	43,814	59,986
2008	1,233	1,724	10,692	3,549	47,811	65,009
2007	1,103	1,300	10,207	3,856	45,662	62,128
2006	1,106	2,071	9,934	4,130	44,450	61,691
2005	1,212	2,106	9,765	3,496	41,391	57,970
2004	1,374	2,220	9,924	3,748	40,307	57,573
2003	1,325	2,362	9,516	3,198	40,698	57,099
2002	1,447	2,636	9,701	3,344	39,442	56,570
2001	1,431	2,902	9,118	2,975	38,446	54,854
2000	1,365	2,706	9,444	2,172	38,352	54,579

Number of companies located in the airport zone (as per 31 Oct. each year)

Year	Number of companies
2009	544
2008	582
2007	596
2006	578
2005	543
2004	546
2003	542
2002	555
2001	547
2000	508

Schiphol Group

15%

35%

28%

22%

Ten largest employers at Amsterdam Airport Schiphol

(as per 31 October of each year)

Company	Number of 2009	employees 2008
1. KLM Royal Dutch Airlines	24,261	24,714
2. Schiphol Group	2,457	2,738
3. Transavia.com	2,165	2,261
4. G4S Aviation Security	2,006	2,175
5. Koninklijke Marechaussee	1,681	1,553
6. Martinair Holland	1,559	1,866
7. KLM Catering Services Schiphol	1,474	1,581
8. HMS Host	1,205	1,180
9. Microsoft	1,053	1,097
10. Luchtverkeersleiding Nederland	1,046	1,120



Miscellaneous

Number of complaints received by the Local Community Contact Centre Schiphol (Bas)

•		•	
		Number of	Number of
		Complaints]	Complainers
2009	specific	128,121	•
	periodical	31,436	5,275
	other	1,149	
2008		609,617	6,881
2007		637,362	6,026
Excl. frequent complainers*			
2009	specific	8,871	1
	periodical	19,084	5,174
	other	101	
2008		50,846	6,443
2007		49,554	5,658

* In 2009 a new registration system has been implemented, which allows to registrate complaints not only on specific flights but also for a certain time of the day (periodical).

The new system also distinguishes other types of complaints. The number of complaints over 2009 can therefore not be compared with previous years.

** A frequent complainer is someone who filed a hundred or more complaints in the year under review.

Drinking water consumption (x 1,000 m³)

2009	1,189	
2008	1,332	
2007	1,357	
2006	1,317	
2005	1,229	

27

Energy consumption (x million kWh)

2009	311.0
2008	316.4
2007	310.5
2006	312.8
2005	305.4

Natural gas consumption (x million m³)

2009	33.6
2008	34.4
2007	32.4
2006	35.9
2005	36.3

Awards

Amsterdam Airport Schiphol has been honoured with over 160 international awards since 1980 either as Best Airport in Europe or Best Airport in the World in different categories (overall, tax free, cargo, etc).

The airport won the following awards in 2008:

- 'Best European Airport 2009', awarded by readers of British business magazine Business Traveller to our airport for the 26th time since 1980.
- 'ACI Europe Best Airport Award', awarded by the trade association for European airports, ACI, for the high standards of quality maintained by our airport, with a specific reference to the covenant of the Alders Round Table and the manner in which Amsterdam Airport Schiphol handles its relationships with local residents.

- 'Favourite International Airport 2009', an award presented by Canadian travel agents to Amsterdam Airport Schiphol. Schiphol received this award on account of its one-terminal concept, efficiency, and diversity of facilities.
- 'Best European Airport', awarded by readers of Asian cargo magazine
 Cargonews Asia to Amsterdam Airport Schiphol for the 16th time, and
 'Best Air Cargo Terminal Europe', awarded by readers of the same magazine
 for the 11th time due to the high quality of our cargo facilities and the
 efficiency of our cargo transfer process.
- 'Leading Edge Award 2009', awarded by readers of the US business travel magazine Executive Travel Magazine (published by the business travel arm of American Express), on account of our leadership, customer focus and vision.
- 'Best Airport Website in 2009', awarded by Flightglobal.com, a website run
 jointly by a number of leading international aviation trade journals,
 in reference to our website Schiphol.nl.



Airport Netwerk

Schiphol Group owns and operates Amsterdam Airport Schiphol and the regional Dutch airports of Rotterdam and Lelystad and has a 51% stake in Eindhoven Airport. Schiphol Group also has international operations at Terminal 4, JFK Airport, New York USA, and at Brisbane Airport, Australia. Schiphol Group has a strategic cooperation with Aruba Airport. In 2008 Schiphol Group and Aéroports de Paris have entered in an alliance, HubLink, and both airportcompanies have taken a 8% share in eachother.

Rotterdam The Hague Airport

Schiphol Group is the owner and operator of Rotterdam The Hague Airport.

	2009	2008	%
Passengers (excl. transit direct)	937,694	986,780	- 5.0%
Transit direct passengers	26,848	26,891	- 0.2%
Passengers total	964,542	1,013,671	- 4.8%
Air cargo (in tonnes)	5	15	- 66.7%
Air transport movements	13,963	15,272	- 8.6%
Other	38,942	44,379	- 12.3%
Total aircraft movements	52,905	59,651	- 11.3%

Eindhoven Airport

Schiphol Group has a 51% stake in Eindhoven Airport.

	2009	2008	%
Passengers (excl. transit direct)	1,711,504	1,629,839	5.0%
Air transport movements	13,515	14,446	- 6.4%
Other	2,738	3,904	- 29.9%
Total aircraft movements	16,253	18,350	- 11.4%

Lelystad Airport

Schiphol Group owns and operates Lelystad Airport, a general aviation airport.

	2009	2008	%
Total aircraft movements	133,755	133,323	0.3%

31

Terminal 4 John F. Kennedy Airport, New York (VS)

Schiphol Group USA, a Schiphol Group subsidiary, has a 40% shareholding in the JFK IAT consortium, which revamped and operates Terminal 4 at JFK Airport. JFKIAT 's contract of management and operations of Terminal 4 is valid until 2025. Terminal 4 is the only terminal at JFK Airport which is open 24-hours-a-day.

	2009	2008	%
Passengers (excl. transit direct)	9,580,092	9,257,866	3.5%
Total aircraft movements	56,860	55,912	1.7%

Brisbane Airport (Australië)

Schiphol Australia, another Schiphol Group subsidiary, has a 18.7% share in Brisbane Airport Corporation Holding (BAC), the company operating Brisbane Airport from 1 July 1997 for a fifty-year period.

A new airport master plan is being implemented, which includes a new runway.

	2009	2008	%_
Passengers (excl. transit direct)	18,886,000	18,779,855	0.6%
Total aircraft movements	175,000	180,170	- 2.9%

Aéroports de Paris

In 2008 Schiphol Group entered into a strategic alliance, HubLink, with the Parisian airportcompany Aéroports de Paris.

Paris-Charles de Gaulle	2009	2008	%
Passengers (incl. transit direct)	57,906,866	60,874,681	- 4.9%
Total aircraft movements	518,018	551,174	- 6.0%
Paris-Orly	2009	2008	%
Passagiers (incl. transit direct)	25,107,693	26,209,703	- 4.2%
Vliegtuigbewegingen totaal	220,606	230,167	- 4.2%

Aruba Airport

Schiphol Group heeft een samenwerkingscontract met Aruba Airport Authority. Dit contract loopt tot 2013.

	2009	2008	%_
Passengers (excl. transit direct)	1,919,374	1,970,000	- 2.6%
Total aircraft movements	36.818	38.335	- 4.1%



General information

Other International acitivities

In addition to managing airports (other than Amsterdam Airport Schiphol) Schiphol Group also operates elements of the AirportCity formula at other airports. Examples are Schiphol Real Estate's property operations near Eindhoven Airport and Milan Malpensa Airport (Italy).

Schiphol Group also has an 18.75% interest in Tradeport, a logistics complex at Hong Kong Airport. In 2004 Schiphol Group established a joint venture with the operator of Stockholm-Arlanda Airport to manage the retail facilities in the airport's terminal. The contract was expanded in January 2010 to include the retail facilities at Göteborg.

In 2008, Schiphol Group and Guangzhou Baiyun International Airport signed a two year contract for the development of commercial activities at the airport in Guangzhou.

35

Corporate Responsibility

Coporate Responsibility – doing business with all due respect for man and the environment – is an intrinsic element of our strategy.

The Amsterdam Airport Schiphol strategy distinguishes between four separate issues with respect to Corporate Responsibility: safety, sustainability and the environment, people and society, innovation.

Amsterdam Airport Schiphol intends to be completely CO₂ neutral by 2012 with respect to its own activities and to generate at least 20% of our energy requirement at the Schiphol site by sustainable means by 2020.

Schiphol Group also has taken steps with regards to air quality and mobility, noise, water, waste and being a responsible employer.



Energy

- Heat and cold storage,
 Sustainable buildings: TransPort
- Green energy
- LED and NEON lighting
- Digital pier network with energy-efficient LCD screens
 Energy label standards
- for buildings

 Total energy plant

Air quality and mobility

- Fixed ground power
 Battery recharging stations
- Electric cars and scooters
- 10% of the vehicle fleet runs on biodiesel
- The luggage trolleys used in the baggage basement are electric powered
- The golf karts used in the terminals are electric powered
- Taxis and Sternet and Connexxion buses are fitted with Euronorm 5 engine blocks
- Grass-sedum vegetation blankets on roofs

Water

- Algae break down glycol in the algae basin
- Substances used to combat snow and ice have lower environmental impact

Waste

- The waste bins sited in the terminal and outside on Jan Dellaertplein Square ensure the separated collection of paper, plastic and residual waste. The plastic bottles and pots collected at the Customs entryway are collected and recycled too
- Paper and plastic beakers are collected separately at the offices, and waste separation is practised at our staff restaurant too

Being a responsible employer means (amongst other things)...

- Diversity
- New style of working
- Work safety
- Schiphol College
- SOS Children's Villages
- Annual Iftar meal
- FSC paper
- Leased cars rated as A/B/C energy label standard
- Taking part in initiatives to increase awareness, such as Earth Hour and the mass light switch-off event (Nacht van de Nacht)
- Schiphol fund

Noise

- NOMOS noise measurement system with 27 measuring points
- The parties involved in the Alders Platform talks have reached agreement on Amsterdam Airport Schiphol's future growth

37

Did you know...?

- Amsterdam Airport Schiphol is the world's oldest international airport that is still located on the same field where the first plane landed in 1916.
- Amsterdam Airport Schiphol is the second lowest international airport in the world. It is 4.5 meters below sea level. Only Rotterdam airport, part of Schiphol Group, is lower: 6 meters below sea level.
- Amsterdam Airport Schiphol was the first airport on European mainland to have tax free shops.
- Amsterdam Airport Schiphol was the second European airport with a environmental system based on ISO 14001.
- In 2001, Amsterdam Airport Schiphol was the first airport in the world where passengers passed Passport Control with the help of iris recognition.
- In 2002, Amsterdam Airport Schiphol was the first airport in the world to host a museum with paintings by old masters: The Rijksmuseum Amsterdam Schiphol.
- The Schiphol Terminal has a floor area of 600,000 square metres.
- Schiphol is the first airport in the world to use a robot to load baggage containers.
- Since 1980, Amsterdam Airport Schiphol has won more than 160 awards as best airport of Europe or the world.

Other Publications

Annual Report 2009 Traffic Review 2009

Address details

Postal address
Schiphol Group
Schiphol Group

P.O. Box 7501 Evert van de Beekstraat 202

1118 ZG Schiphol 1118 CP Schiphol
The Netherlands The Netherlands

Schiphol Group tel: +31(0)20 - 601 9111

Telephone for the

hard of hearing tel: +31(0)20 - 601 2929

Outside the Netherlands tel: +31(0)20 - 794 0800

39

www.schiphol.nl www.bezoekbas.nl www.SchipholTV.com



